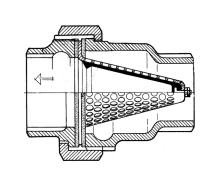
## MANUAL Check valve AL 51-41 / AL 51-54

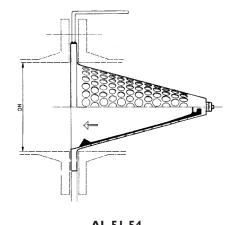
## **Mounting in pipeline**

The valve can be mounted in any position.



AL 51-41 For mounting in a large number of different tube fittings





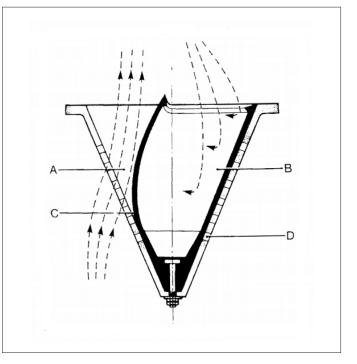
AL 51-54 For clamping between flanges PN 10 / PN 16

## Operation

Flow takes place in the direction of the arrows under forward and backward flow.

- A Valve open
- B Valve closed
- C Diaphragm
- D Cone

With flow in the forward direction the diaphragm deflects inwards (A) allowing easy passage of the liquid with little pressure loss. When a no flow, or back pressure, condition occurs the diaphragm returns in its relaxed position (B) sealing off all flow in the reverse direction.





Telephone +46 10 455 97 00 · sales@axel-larsson.se · www.axel-larsson.se

 STOCKHOLM
 GÖTEBORG
 MOTALA
 FALUN
 UMEÅ

 Head Office: Truckvägen 12, P.O. Box 805, SE-194 28 Upplands Väsby (Stockholm), Sweden.
 Sweden.